BPS EL Population Status Update: Demographics and LAS Links Data

Wednesday, November 7th, 2018 Kemen Holley- Dept. Chair for WL & EL

BPS EL Population 17-18 vs. 18-19

2017-2018	2018-2019
Total ELs in District: 98	Total ELs in District: 111 (~11% growth)
CES: 26 students (13 languages) HHES: 40 students (17 languages) WMS: 21 students (9 languages) BHS: 11 students (5 languages)	CES: 24 students (24 languages) HHES: 48 students (13 languages) WMS: 24 students (12 languages) BHS: 15 students (4 languages)
Total Languages Spoken: 23	Total Languages Spoken: 22

<u>2017-2018 EL report</u> <u>2018-2019 EL Report</u>

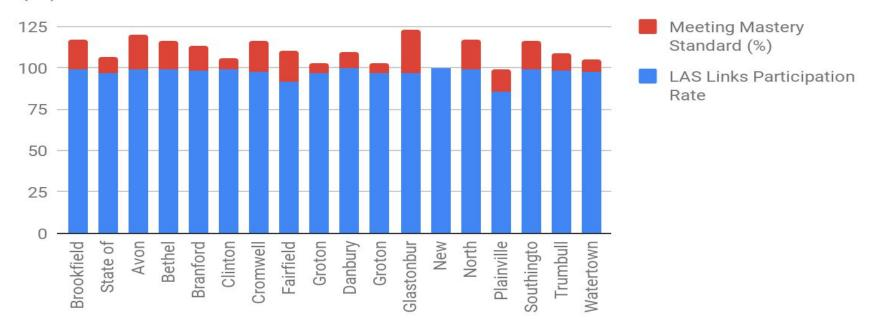
2017-2018 Next Generation Accountability System Update

The following changes will be incorporated in the 2017-18 results due in part to the requirements of the Every Student Succeeds Act (ESSA) and Connecticut's approved ESSA plan:

The CSDE had anticipated including growth toward English language proficiency (ELP) for English learners as a component of Indicator 2, Academic Growth, in 2017-18 accountability calculations and reporting. In light of the transition to computer-based ELP testing in 2017-18, the CSDE is delaying incorporation of ELP growth in accountability until the 2018-19 results. Please note that reports on ELP achievement, ELP growth, and English language mastery are now available on EdSight public and EdSight Secure. The 2017-18 data will serve as the baseline for measuring ELP growth in 2018-19 accountability reports.

LAS Links Participation/Mastery Trend

LAS Links Participation Rate and Meeting Mastery Standard (%)



District Name

Highlights: Participation/Mastery Trend

Compared to the State of Connecticut, Surrounding Districts, DRG B districts and districts with a comparable number of cohorts:

- We had a 99% participation rate (State of Connecticut had 96.8 and only 3 districts had higher rates than us- Southington: 99.1%, Bethel 99.4, Danbury 99.5%)
- We ranked 4th in the highest percentage achieving mastery, however, our participation rate was higher than the top 3 districts:

```
Brookfield- 99 (p), 18.3% (m) State of Connecticut- 96.8 (p), 9.9 (m)
```

Glastonbury- 96.6 (p), 26.1 (m)

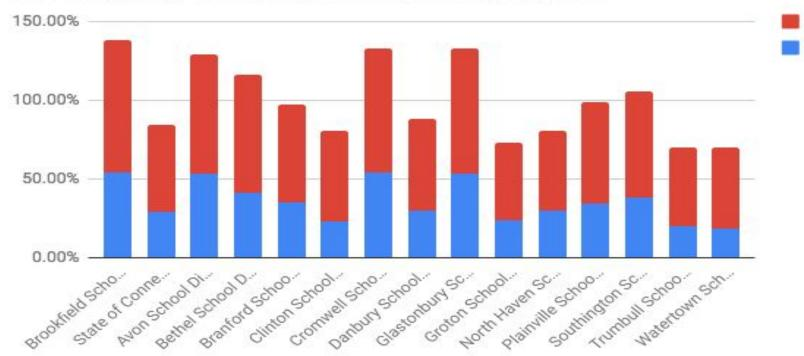
Avon- 98.9 (p), 21.3 (m)

Cromwell- 97.4 (p), 18.9 (m)

LAS Links Literacy Growth Report, 2017

LAS Links Literacy Growth Report, 2017-18

Blue= Growth Rate, Red=Average Percentage of Target Achieved

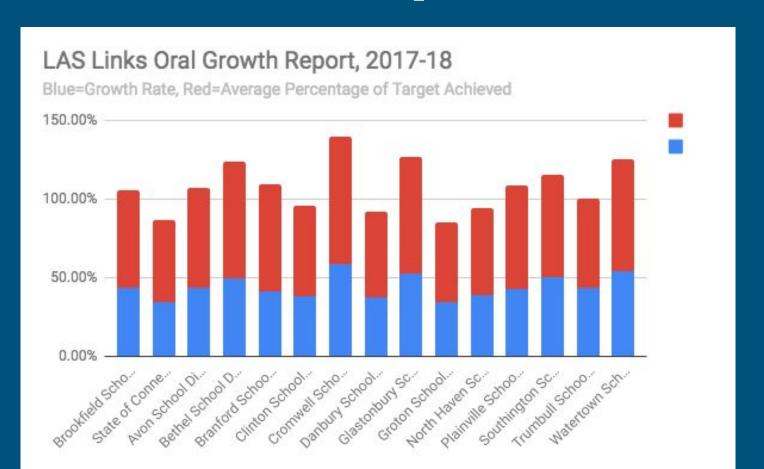


Highlights: Literacy Growth

Compared to the State of Connecticut, Surrounding Districts, DRG B districts and districts with a comparable number of cohorts:

 Brookfield Public School had the highest Growth Rate and highest Average Percentage of Target Achieved

LAS Links Oral Growth Report, 2017



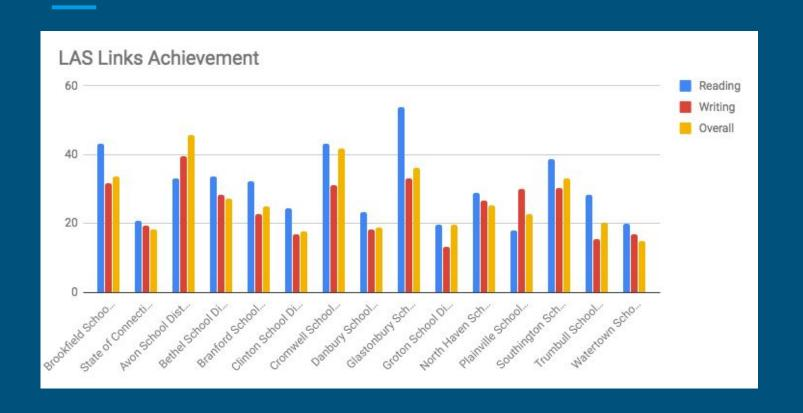
Highlights: Oral Growth

Compared to the State of Connecticut, Surrounding Districts, DRG B districts and districts with a comparable number of cohorts:

- Brookfield Public School had the 6th highest Growth Rate and highest Average Percentage of Target Achieved
- Brookfield- 43.3% (G.R.), 18.3% (T)
- State of Connecticut- 34.2 (G.R.), 52.7 (T)

* Oral scores were affected by the transition to computer-based ELP testing in 2017-18, Speaking scores, overall, decreased in all districts

LAS LINKS Achievement



Highlights: Exit Criteria Achievements

Compared to the State of Connecticut, Surrounding Districts, DRG B districts and districts with a comparable number of cohorts:

- **Reading** Brookfield was 2nd highest (43.3%) (Glastonbury was higher (53.9%), but had a lower rate of participation)
 - **Writing** Brookfield was 2nd highest (31.7%) (Avon was higher (39.4%), but had a lower rate of participation)
 - <u>Overall</u>-Brookfield was 4th highest (33.7%) (Glastonbury (36.3%), Avon (45.7%), Cromwell (41.9%), all had lower participation rates)
 - Compared to State of Connecticut:
 - BPS:(43.3%, 31.7%,33.7%) CT: (20.7%,19.3%,18.2%)

ACTION PLAN

- 1. Analysis of Data with Principals-class assignments
- 2. ESOL team presence at Data Team, SRBI, PPTs
- 3. Working with Special Education Staff to align Student IEP goals to CELP Standards
- 4. New ESOL team members: (1) K-12 TESOL teacher (3) EL Tutors
- 5. Digital Portfolio System
- 6. EL Progress Monitoring System with anticipated growth targets for Literacy and Oral components on LAS Links with alignment to CELP standards
- 7. Linguistic Supports tailored to each student's experiential, cultural and linguistic background, and aligned to the CELP standards
- 8. PD for BPS staff- case studies
- 9. Strengthening our bonds with families and community members-outreach
- 10. Expand EL identification to Preschool